

Mackenzie Canadian Money Market Fund Series SC


Fixed Income & Money Market

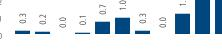
Compound Annualized Returns [‡]	11/30/2024
1 Month	0.3%
3 Months	0.00/
Year-to-date	2 00/
1 Year	4 20/
2 Years	4 10/
3 Years	2 4 6 /
5 Years	4 00/
10 Years	1.2%
Since inception (Dec. 2001)	1.2%
Asset Type Allocation	10/31/2024
Cash & Equivalents	52.3%
Fixed Income	47.7%
Money Market Allocation	10/31/2024
Fixed Income	47.7%
Other	32.6%
Bearer Deposit	15.3%
Canadian Term Deposit	2.5%
Commercial Papers	1.9%
Portfolio Managore	

Portfolio Managers

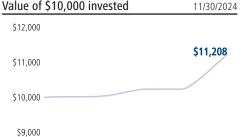
Mackenzie Fixed Income Team







'14	'15	'16	<i>'</i> 17	′18	'19	'20	'21	'22	′23	YTD



Jan-16 Jan-20 Jan-22 Jan-24 Jan-18

Maior Holdings***

Major Holdings***	10/31/2024
Major Holdings Represent 27.6% of the fu	nd
Bank of Montreal 2.37% 02-03-2025 Callable 202	5 5.1%
National Bank of Canada F/R 01-24-2025	4.4%
Royal Bank of Canada 2.61% 11-01-2024	3.8%
The Bank of Nova Scotia F/R 03-24-2025	3.4%
Vancouver Airport Authority 2.17% 06-23-2025	3.0%
Athene Global Funding 3.13% 03-10-2025	1.9%
National Bank of Canada F/R 10-20-2025	1.6%
Bank of Montreal F/R 07-30-2025	1.5%
The Bank of Nova Scotia F/R 06-27-2025	1.5%
bcIMC Realty Corp. 2.84% 06-03-2025	1.4%

TOTAL NUMBER OF FIXED INCOME HOLDINGS: 34

Fund Risk Measure	11/29/2024		
Annual Std Dev	0.48	Beta	0.87
B'mark Annual Std Dev.	0.53	R-squared	0.93
Alpha	-0.62	Sharpe Ratio	-1.29

Source: Mackenzie Investments

* Effective June 1, 2022, the redemption charge purchase option, and the low-load purchase option are no longer available for purchase, including those made through systematic purchase plans such as preauthorized contribution plans. Switching from securities of a Mackenzie Fund previously purchased under the redemption charge or low-load purchase options to securities of another Mackenzie Fund, under the same purchase option, will continue to be available until such redemption schedules expire.

** The FTSE Canada 91 Day T-Bill Index measures the return attributable to 91-day Treasury Bills.

"The major holdings of the Fund may, but do not necessarily, represent the largest holdings of the Fund. Rather, the major holdings are selected for their overall significance in evaluating the investment portfolio. + Series SC - For fixed income funds, this series is the front-end load purchase option, equivalent to series A.

+ Commissions, trailing commissions, management fees, and expenses all may be associated with mutual fund investments. Please read the prospectus before investing. The performance data provided assumes reinvestment of distributions only and does not take into account sales, redemption, distribution, or optional charges or income taxes payable by any securityholder that would have reduced returns. Mutual fund securities are not covered by the Canada Deposit Insurance Corporation or by any other government deposit insurer. There can be no assurances that the fund will be able to maintain its net asset value per security at a constant amount or that the full amount of your investment in the fund will be returned to you. Past performance may not be repeated. This is an annualized historical yield based on the seven day period ended on Non Money Market Mutual Funds, General (with Performance Data) and does not represent an actual one year return. Standard deviation provides a measure of the variability of returns that have occurred relative to the average return. The higher the standard deviation, the greater is the range of returns that has been experienced. Standard deviation is commonly used as a measure of risk.

Key Fund Data 11/30/2024

F

PW

6.9

Total Fund	d Assets:	\$1.5 billion				
NAVPS (1	1/29/2024):		C\$10.00			
MER (as of	f Mar. 2024):	S	SC: 0.91% A: 1.12%			
Managem	SC: 0.60% A: 0.70%					
Benchmark**: FTSE CANADA 91 DAY T-BILL INDEX						
Last Paid	Distribution:					
SERIES	FREQUENCY	AM	DUNT	DATE		
SC	Daily	0.0	026	12/2/2024		
A	Daily	0.0	025	12/2/2024		
F	Daily	0.0	029	12/2/2024		
PW	Daily	0.0	027	12/2/2024		
Fund Codes:						
SERIES (C	\$) PREFIX	FE	BE *	LL3 *		
SC	MFC	582				
А	MFC		307	3188		

Additional fund series available at

MFC

MFC

mackenzieinvestments.com/fundcodes

Why Invest in this fund?

Seeks to provide a steady flow of income by investing in shortterm, quality government and corporate debt instruments which are consistent with safety of capital.

2823

6134

- Maturity of the securities will not exceed one year.
- · Weighted average term to maturity of the fund's assets will not exceed 90 days.
- Intends to maintain a portfolio with a high credit quality.

Risk Tolerance

LOW	MEDIUM	HIGH